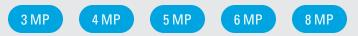
H5A CAMERA LINE



The Avigilon H5A camera line features our embedded Next-Generation Video Analytics for enhanced object detection, tracking and classification, Unusual Activity Detection (UAD), Facial Recognition technology and support for Avigilon Appearance Search[™] technology to help ensure critical events do not go unnoticed. These advanced capabilities help provide detailed information on what is happening on your site so you can detect potentially critical security events faster and take responsive action.



FEATURES



NEXT-GENERATION VIDEO ANALYTICS

Detects more objects with expanded object classifications and greater accuracy for faster responses, even in crowded scenes.



H.264 AND H.265 WITH HDSM SMARTCODEC[™] TECHNOLOGY

Optimizes compression levels for regions in a scene to help maximize bandwidth savings and keep internet connectivity costs down.



TRUE WIDE DYNAMIC RANGE

Available in all resolutions, capture details in scenes with both very bright and dark areas.



ONVIF® COMPLIANT

Native ONVIF Profile S, T and G compliance allows easy integration with existing ONVIF infrastructures.

ONVIF is a trademark of Onvif, Inc.



FIPS 140-2 COMPLIANT

Brings increased data security with FIPS-compliant cryptography enabled on cameras¹.

FOCUS OF ATTENTION WITH ACC™ 7

Leverages AI and video analytics technologies to determine what information is important and should be presented to security operators.



LIGHTCATCHER™ TECHNOLOGY

Offers excellent image detail in low-light settings.



MULTIPLE LENS OPTIONS

Choose from various lens types, including long zoom, for flexible coverage options.

¹ Optional purchase of FIPS Level 1 camera license or CRYPTR microSD hardware-based encryption and key management for FIPS Level 3 support and certification.



SPECIFICATIONS

IMAGE PERFORMANCE		2.0 MP	4.0 MP	5.0 MP	6.0 MP	8.0 MP (4K ULTRA HD)	
Image Sensor		1/2.8" progressive scan CMOS			1/1.8" progressive scan CMOS		
Max Resolution (H x V) and Aspect Ratio		(16:9) 1920 x 1080	(16:9) 2560 x 1440 (4:3) 2304 x 1728	(4:3) 2592 x 1944 (16:9) 2560 x 1440	(16:9) 3200 x 1800 (3:2) 3072 x 2048	(16:9) 3840 x 2160	
	WDR Off	83 dB	83 dB	83 dB	85 dB	85 dB	
Dynamic Range	WDR On	126 dB (dual exposure, 30 fps) 132 dB (triple exposure, 20 fps or less)	126 dB	126 dB	120 dB	120 dB	
Max Image Rate		(50 Hz/60 Hz): 25 fps/30 fps					
Bandwidth Management		HDSM SmartCodec technology; Idle scene mode					
3D Noise Reduction Filter		Yes	Yes				

LENS AND IR ILL	UMINATION	3.3 – 9 MM	4.9 – 8 MM	9 – 22 MM	4.7 – 84.6 MM			
IR Illumination Max Distance ¹ (high	Dome	35 m (115 ft), full tele 15 m (49 ft), full wide	30 m (98 ft), full tele 15 m (49 ft), full wide	N/A	N/A			
power 850 nm LEDs)	Bullet	50 m (164 ft), full tele 30 m (98 ft), full wide	50 m (164 ft), full tele 30 m (98 ft), full wide	90 m (295 ft), full tele 60 m (197 ft), full wide	N/A			
	2 MP	0.027 lux in color mode, 0.014 lux in monochrome mode, 0 lux with IR	N/A	0.052 lux in color mode, 0.026 lux in monochrome mode, 0 lux with IR	0.039 lux in color mode, 0.02 lux in monochrome mode			
	4 MP	0.03 lux in color mode, 0.015 lux in monochrome mode, 0 lux with IR	N/A	0.058 lux in color mode, 0.029 lux in monochrome mode, 0 lux with IR	N/A			
Minimum Illumination	5 MP	N/A	N/A	0.058 lux in color mode, 0.029 lux in monochrome mode, 0 lux with IR	N/A			
	6 MP	N/A	0.055 lux in color mode, 0.028 lux in monochrome mode, 0 lux with IR	N/A	N/A			
	8 MP	N/A	0.055 lux in color mode, 0.028 lux in monochrome mode, 0 lux with IR	N/A	N/A			
	2 MP	(16:9) 34° – 99°	N/A	(16:9) 14° – 31°	(16:9) 4.1°-60°			
Horizontal Angle of	4 MP	(16:9)(4:3) 34° – 92°	N/A	(16:9) 14° – 31° (4:3) 10° – 24°	N/A			
View Based on Aspect Ratio	5 MP	N/A	N/A	(16:9)(4:3) 14°-31°	N/A			
	6 MP	N/A	(16:9) 52° – 92°; (3:2) 41° – 73°	N/A	N/A			
	8 MP	N/A	(16:9) 52° – 92°	N/A	N/A			
	2 MP	(16:9) 18° – 53°	N/A	(16:9) 7.8° – 16.7°	(16:9) 2.3° – 34°			
Vertical Angle of	4 MP	(16:9) 18° – 50° (4:3) 25° – 68°	N/A	(16:9) 8.2° – 17.4° (4:3) 10° – 24°	N/A			
View Based on Aspect Ratio	5 MP	N/A	N/A	(16:9) 8.1° – 17.4° (4:3) 11° – 23°	N/A			
	6 MP	N/A	(16:9) 29° – 51°; (3:2) 27° – 48°	N/A	N/A			
	8 MP	N/A	(16:9) 29°-51°	N/A	N/A			
Max Aperture		F1.3	F1.8	F1.6	F1.6			
Control		P-Iris, Remote Focus and Z	P-Iris, Remote Focus and Zoom					

¹ IR illumination power may be reduced at higher operating temperatures.

IMAGE CONTROL	
Image Compression Method	H.264 HDSM SmartCodec, H.265 HDSM SmartCodec, Motion JPEG
Streaming	Multi-stream H.264, Multi-stream H.265, Motion JPEG; HDSM™ 2.0 on 4.0 MP, 5.0 MP, 6.0 MP, and 4K (8.0 MP) cameras
Motion Detection	Pixel motion: Selectable sensitivity and threshold. Classified object detection
Camera Tamper Detection	Yes
Electronic Shutter Control	Automatic, Manual (1/7 to 1/8196 sec)
Iris Control	Automatic, Open, Closed
Day/Night Control	Automatic, Manual
Flicker Control	60 Hz, 50 Hz
White Balance	Automatic, Manual
Backlight Compensation	Adjustable
Privacy Zones	Up to 64 zones

NETWORK	
Network	100BASE-TX, RJ45 Connector, CAT5e Cabling
ONVIF	ONVIF compliance version 1.02, 2.00, Profile S, Profile T, Profile G (<u>www.onvif.org</u>)
Security	Password protection, HTTPS encryption, digest authentication, WS authentication, user access log, 802.1x port based authentication, FIPS 140-2 L1 (with optional camera license), FIPS 140-2 L3 (with optional accessory)
Protocols	IPv6, IPv4, HTTP, HTTPS, SOAP, DNS, NTP, RTSP, RTCP, RTP, TCP, UDP, IGMP, ICMP, DHCP, Zeroconf, ARP, HSTS
Streaming Protocols	RTP/UDP, RTP/UDP multicast, RTP/RTSP/TCP, RTP/RTSP/HTTP/TCP, RTP/RTSP/HTTPS/TCP, HTTP
Device Management Protocols	SNMP v2c, SNMP v3

Ρ	ED	ID			10
E 12	сn	IIF.	- 1	TA.	

USB Port		USB 2.0
Onboard Storage	Dome	microSD/microSDHC/microSDXC slot – video speed class card required. Class V10 or better recommended.
	Bullet and Box	SD/SDHC/SDXC slot – video speed class card required. Class V10 or better recommended.

AUXILIARY I/O	
Audio Compression Method	G.711 PCM 8 kHz, Opus
Audio Input/Output	Line level input and output
External I/O Terminals	Alarm In, Alarm Out
RS-485 Terminal	Yes, Box camera only

MECHANICAL (DOME)	INDOOR SURFACE MOUNT	INDOOR IN-CEILING MOUNT	OUTDOOR SURFACE MOUNT	
Dimensions (LxWxH)	163 mm x 163 mm x 118 mm;	181 mm x 181 mm x 164 mm;	163 mm x 163 mm x 121 mm;	
	6.4" x 6.4" x 4.7"	7.1" x 7.1" x 6.5"	6.4" x 6.4" x 4.8"	
Weight	0.99 kg (2.18 lbs) 1.64 kg (3.62 lbs)		1.39 kg (3.06 lbs)	
Dome Bubble	Polycarbonate	-	·	
Body	Plastic, Aluminum Aluminum		Aluminum	
Housing	Surface mount, tamper resistant Recessed mount, tamper resistant		Surface mount, vandal resistant	
Finish	Plastic, injection molded, close to RAL9002 Plastic, gray; Aluminum, powder coat, black Cast, pow		Cast, powder coated, close to RAL9002	
Adjustment Range	360° pan, ±180° azimuth, 9° – 95° tilt (30° – 95°	with - IR option)	•	

MECHANICAL (PENDANT DOME)	PENDANT CAMERA ONLY	WITH WALL MOUNT (H4A-MT-WALL1)	WITH NPT MOUNT (H4A-MT-NPTA1)
Dimensions (LxWxH)	172 mm x 172 mm x 124 mm;	275 mm x 172 mm x 152.1 mm;	172 mm x 172 mm x 172.3 mm;
	6.8″ × 6.8″ × 4.9″	10.8″ x 6.8″ x 6.0″	6.8" x 6.8" x 6.8"

PENDANT CAMERA ONLY	WITH WALL MOUNT (H4A-MT-WALL1)	WITH NPT MOUNT (H4A-MT-NPTA1)
1.59 kg (3.51 lbs)	3.04 kg (6.70 lbs)	1.84 kg (4.06 lbs)
Polycarbonate		
Aluminum		
Pendant mount, vandal resistant		
Cast, powder coated, close to RAL9002		
360° pan, ±180° azimuth, 9° – 95° tilt (30° – 95° w	vith - IR option)	
	1.59 kg (3.51 lbs)PolycarbonateAluminumPendant mount, vandal resistantCast, powder coated, close to RAL9002	PENDANT CAMERA ONLY (H4A-MT-WALL1) 1.59 kg (3.51 lbs) 3.04 kg (6.70 lbs) Polycarbonate Aluminum Pendant mount, vandal resistant

MECHANICAL (BULLET)			
Dimensions (LxWxH)		280 mm x 126 mm x 91 mm; 11.04" x 4.97" x 3.58" (including mounting bracket)	
Camera	Camera	1.71 kg (3.77 lbs)	
Weight	Mounting Bracket	0.21 kg (0.46 lbs)	
Body		Aluminum	
Housing		Surface mount, tamper resistant	
Finish		Cast, powder coated, close to RAL9002	
Adjustment Range		±175° pan, ±90° tilt, ±175° azimuth	

MECHANICAL (BOX)	
Dimensions (LxWxH)	168 mm x 76 mm x 67 mm; 6.6" x 3.0" x 2.6"
Weight	0.62 kg (1.4 lbs)
Body	Aluminum
Camera Mount	1/4"-20 UNC (top and bottom)
Finish	Cast, powder coated, black

ELECTRICAL								
Power Consumption	Bullet	I3 W max						
	Dome	I3 W max (11 W with no IR or IR disabled)						
	Box	'W max						
	Bullet	VDC: 12 V ± 10%, 13 W min	VAC: 24 V ± 10%, 15 VA min	PoE: IEEE802.3af Class 3 compliant				
Power Source	Dome	VDC: 12 V ± 10%, 12 W min	VAC: 24 V ± 10%, 13 VA min	PoE: IEEE802.3af Class 3 compliant				
	Box	VDC: 12 V ± 10%, 7 W min	VAC: 24 V ± 10%, 9 VA min	PoE: IEEE802.3af Class 3 compliant				
RTC Backup Battery		3V manganese lithium						
Memory		2 GB RAM, 512 MB Flash						

ENVIRONMENTAL					
	Bullet	-40 °C to +60 °C (-40 °F to 140 °F), in enclosed space			
Operating	Dullet	-40 °C to +65 °C (-40 °F to 149 °F), with ambient convection			
Temperature	Dome	-40 °C to +65 °C (-40 °F to 149 °F)			
	Box	-10 °C to +60 °C (-14 °F to 140 °F)			
	Bullet	IR illuminator will turn off if the temperature is 61 °C (141 °F) or higher. The illuminator will operate at 50% power if the temperature is between 55 °C (131 °F) and 61 °C (141 °F). Hysteresis: 5 °C (9 °F).			
IR Illuminator Behavior	Indoor Dome	IR illuminator will turn off if the temperature is 55 °C (131 °F) or higher. The illuminator will operate at 50% power if the temperature is between 44 °C (111 °F) and 55 °C (131 °F). Hysteresis: 2 °C (3.6 °F).			
	Outdoor Dome	IR illuminator will turn off if the temperature is 57 °C (135 °F) or higher. The illuminator will operate at 50% power if the temperature is between 49 °C (120 °F) and 57 °C (135 °F). Hysteresis: 2 °C (3.6 °F).			
Storage Temperature		-10 °C to +70 °C (14 °F to 158 °F)			
Humidity		0 - 95% non-condensing			

CERTIFICATIONS					
Certifications/Directives		UL, cUL, CE, ROHS, Reach (SVHC), RCM, EAC, BIS, KC, UKCA, NOM			
Safety		UL 62368-1, CSA 62368-1, IEC/EN 62368-1, IEC 62471 (with -IR option)			
	Bullet	UL/CSA/IEC 60950-22, IEC 60529 IP66 and IP67 Weather Rating, IEC 62262 IK10 Impact Rating			
Environ- mental	Outdoor Dome	UL/CSA/IEC 60950-22, IEC 60529 IP66 and IP67 Weather Rating, IEC 62262 IK10 Impact Rating			
	Indoor Dome	IEC 62262 IK10 Impact Rating			
Electromagnetic Emissions		FCC Part 15 Subpart B Class B, IC ICES-003 Class B, EN 55032 Class B, EN 61000-6-3, EN 61000-3-2, EN 61000-3-3			
Electromagnetic Immunity		EN 55035, EN 61000-6-1			

ANALYTICS SPECIFICATIONS

SUPPORTED ANALYTICS	EVENTS
Objects in Area	The event is triggered when the selected object type moves into the region of interest.
Object Loitering	The event is triggered when the selected object type moves into the region of interest and then stays for an extended amount of time.
Objects Crossing Beam	The event is triggered when the specified number of objects have crossed the directional beam that is configured over the camera's field of view. The beam can be unidirectional or bidirectional.
Object Appears or Enters Area	The event is triggered by each object that enters the region of interest. This event can be used to count objects.
Object Not Present in Area	The event is triggered when no objects are present in the region of interest.
Objects Enter Area	The event is triggered when the specified number of objects have entered the region of interest.
Objects Leave Area	The event is triggered when the specified number of objects have left the region of interest.
Object Stops in Area	The event is triggered when an object moves into a region of interest and then stops moving for the specified threshold time.
Direction Violated	The event is triggered when an object moves in the prohibited direction of travel.
Tamper Detection	The event is triggered when the scene unexpectedly changes.

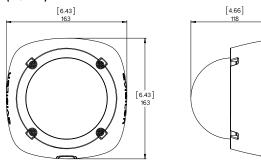
SUPPORTED CLASSIFIED OBJECT TYPES			
Object Types in Outdoor Mode	Vehicle, sub-types: Car, Truck, Bicycle, Motorcycle, Bus Person		
Object Types in Indoor Mode	Person		

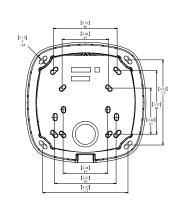
TEACH BY EXAMPLE	TEACH BY EXAMPLE				
Teach By Example	Yes, when used with Avigilon Control Center™				
AVIGILON CONTROL CENT	ER (ACC) VERSIONS SUPPORTED FEATURES				
ACC Version 6.14.12 or higher	All supported analytic events with two types of classified objects: person or vehicle. Appearance search when paired with appropriate server hardware. H.265 supported.				
ACC Version 7.2 or higher	All supported analytic events with people and vehicles and all vehicle sub-types as classified objects. Appearance search when paired with appropriate server hardware. H.265 supported.				

OUTLINE DIMENSIONS

SURFACE MOUNT INDOOR DOME CAMERA

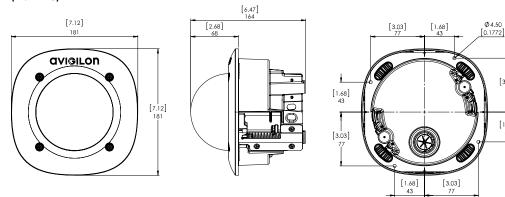
(H	5	A	-	D	
---	---	---	---	---	---	--





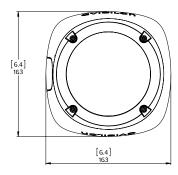
IN-CEILING DOME CAMERA

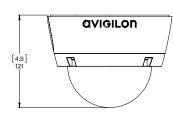
(H5A-DC)

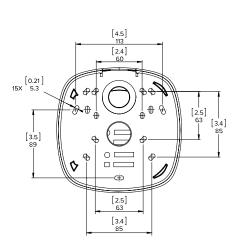


<u>avigiton</u>

SURFACE MOUNT OUTDOOR DOME CAMERA (H5A-D0)







[3.03] 77

[1.68] 43



INCHES

ΜМ

[X.X] X

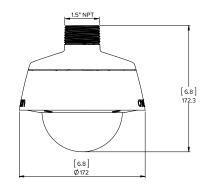
SUPPORT asksales@avigilon.com avigilon.com
--

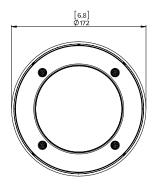
6

PENDANT DOME CAMERA

(H5A-DP)

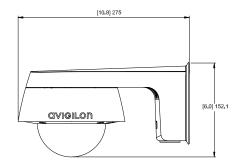
WITH MPT MOUNT (H4A-MT-NPTA1)

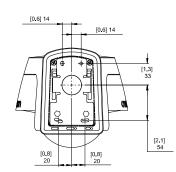




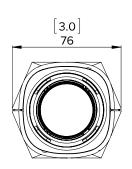
WITH WALL MOUNT (H4A-MT-WALL1)

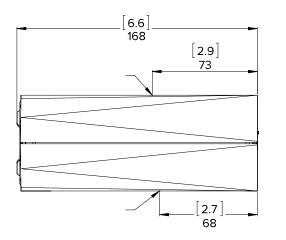




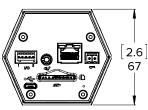


BOX CAMERA (H5A-B)



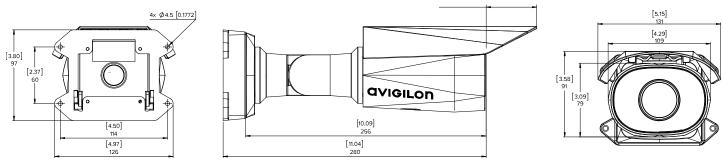






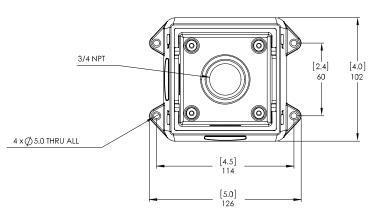
BULLET CAMERA

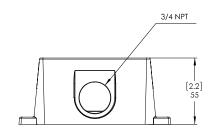
(H5A-BO-IR)



HD BULLET CAMERA JUNCTION BOX

(H4-B0-JB0X1)





ORDERING INFORMATION

SURFACE MOUNT OUTDOOR DOME CAMERA

(H5A-DO)

	MP	WDR	LIGHTCATCHER TECHNOLOGY	LENS	IR	ANALYTICS	HDSM SMARTCODEC
2.0C-H5A-D01	2.0	1	1	3.3 - 9 mm		1	✓
2.0C-H5A-D01-IR	2.0	1	1	3.3 - 9 mm	1	1	✓
2.0C-H5A-D02	2.0	1	1	9 - 22 mm		1	✓
4.0C-H5A-D01	4.0	1	1	3.3 - 9 mm		1	✓
4.0C-H5A-D01-IR	4.0	1	1	3.3 - 9 mm	1	1	✓
4.0C-H5A-D02	4.0	1	1	9 - 22 mm		1	✓
5.0C-H5A-D02	5.0	1	1	9 - 22 mm		1	✓
6.0C-H5A-D01	6.0	1	1	4.9 - 8 mm		1	✓
6.0C-H5A-D01-IR	6.0	1	1	4.9 - 8 mm	1	1	✓
8.0C-H5A-D01	8.0	1	1	4.9 - 8 mm		1	✓
8.0C-H5A-D01-IR	8.0	1	1	4.9 - 8 mm	1	1	✓

H4A-D0-SM0K1	Outdoor dome camera cover with smoked bubble
H4A-D0-CLER1	Outdoor dome camera cover with clear bubble
H4A-AC-GROM1	Camera sealing grommet, pack of 10
CM-AC-GROM1	Pipe grommet, pack of 10

H4-AC-WIFI2-NA / H4-AC-WIFI2-EU	USB Wi-Fi adapter
CM-AC-AVI01	3.5 mm jack with 1.8 m fly wire

PENDANT MOUNT OUTDOOR DOME CAMERA

(H5A-DP)

	MP	WDR	LIGHTCATCHER TECHNOLOGY	LENS	IR	ANALYTICS	HDSM SMARTCODEC
2.0C-H5A-DP1	2.0	1	1	3.3 - 9 mm		1	1
2.0C-H5A-DP1-IR	2.0	1	1	3.3 - 9 mm	1	1	1
2.0C-H5A-DP2	2.0	1	1	9 - 22 mm		1	1
4.0C-H5A-DP1	4.0	1	1	3.3 - 9 mm		1	1
4.0C-H5A-DP1-IR	4.0	1	1	3.3 - 9 mm	1	1	✓
4.0C-H5A-DP2	4.0	1	1	9 - 22 mm		1	✓
5.0C-H5A-DP2	5.0	1	1	9 - 22 mm		1	1
6.0C-H5A-DP1	6.0	1	1	4.9 - 8 mm		1	1
6.0C-H5A-DP1-IR	6.0	1	1	4.9 - 8 mm	1	1	1
8.0C-H5A-DP1	8.0	1	1	4.9 - 8 mm		1	1
8.0C-H5A-DP1-IR	8.0	1	1	4.9 - 8 mm	1	1	1

H4A-DP-SM0K1	Pendant dome camera cover with smoked bubble
H4A-DP-CLER1	Pendant dome camera cover with clear bubble
H4A-MT-WALL1	Indoor/outdoor pendant wall arm mount
H4A-MT-NPTA1	Indoor/outdoor pendant NPT mount
H4-MT-POLE1	Aluminum pole mounting bracket for pendant dome cameras, compatible with H4A-MT-WALL1
H4-MT-CRNR1	Aluminum corner mounting bracket for pendant dome cameras, compatible with H4A-MT-WALL1
CM-AC-GROM1	Pipe grommet, pack of 10
H4-AC-WIFI2-NA / H4-AC-WIFI2-EU	USB Wi-Fi adapter
CM-AC-AVI01	3.5 mm jack with 1.8 m fly wire

OUTDOOR BULLET CAMERA

	MP	WDR	LIGHTCATCHER TECHNOLOGY	LENS	IR	ANALYTICS	HDSM SMARTCODEC
2.0C-H5A-B01-IR	2.0	1	1	3.3 - 9 mm	1	1	1
2.0C-H5A-B02-IR	2.0	1	1	9 - 22 mm	1	1	1
4.0C-H5A-B01-IR	4.0	1	<i>✓</i>	3.3 - 9 mm	1	1	1
4.0C-H5A-B02-IR	4.0	1	<i>✓</i>	9 - 22 mm	1	1	1
5.0C-H5A-B02-IR	5.0	1	<i>✓</i>	9 - 22 mm	1	1	1
6.0C-H5A-B01-IR	6.0	1	<i>✓</i>	4.9 - 8 mm	1	1	1
8.0C-H5A-B01-IR	8.0	1	1	4.9 - 8 mm	1	1	1

H4-B0-JB0X1	Junction box for bullet cameras
H4-MT-POLE1	Aluminum pole mounting bracket for bullet cameras, compatible with H4-B0-JB0X1
H4-MT-CRNR1	Aluminum corner mounting bracket for bullet cameras, compatible with H4-B0-JB0X1
H4-AC-WIFI2-NA / H4-AC-WIFI2-EU	USB Wi-Fi adapter

BOX CAMERA

	MP	WDR	LIGHTCATCHER TECHNOLOGY	LENS	IR	ANALYTICS	HDSM SMARTCODEC
2.0C-H5A-B1	2.0	1	\checkmark	4.7 - 84.6 mm		1	✓
2.0C-H5A-B2	2.0	1	1	3.3 - 9 mm		1	✓
4.0C-H5A-B2	4.0	1	1	3.3 - 9 mm		1	✓
4.0C-H5A-B3	4.0	1	1	9 - 22 mm		1	✓
6.0C-H5A-B2	6.0	1	1	4.9 - 8 mm		1	✓
8.0C-H5A-B2	8.0	1	1	4.9 - 8 mm		1	✓

H4-AC-WIFI2-NA / H4-AC-WIFI2-EU	USB Wi-Fi adapter
CM-AC-AVI01	3.5 mm jack with 1.8 m fly wire

SURFACE MOUNT INDOOR DOME CAMERA

	MP	WDR	LIGHTCATCHER TECHNOLOGY	LENS	IR	ANALYTICS	HDSM SMARTCODEC
2.0C-H5A-D1	2.0	1	1	3.3 - 9 mm		1	✓
2.0C-H5A-D1-IR	2.0	1	<i>✓</i>	3.3 - 9 mm	1	1	1
2.0C-H5A-D2	2.0	1	<i>✓</i>	9 - 22 mm		1	1
4.0C-H5A-D1	4.0	1	<i>✓</i>	3.3 - 9 mm		1	1
4.0C-H5A-D1-IR	4.0	1	<i>✓</i>	3.3 - 9 mm	1	1	1
4.0C-H5A-D2	4.0	1	<i>✓</i>	9 - 22 mm		1	1
6.0C-H5A-D1	6.0	1	<i>✓</i>	4.9 - 8 mm		1	1
6.0C-H5A-D1-IR	6.0	1	<i>✓</i>	4.9 - 8 mm	1	1	1
8.0C-H5A-D1	8.0	1	<i>✓</i>	4.9 - 8 mm		1	1
8.0C-H5A-D1-IR	8.0	1	<i>✓</i>	4.9 - 8 mm	1	1	1

H4A-DD-SMOK1	Indoor dome camera cover with smoked bubble
H4A-DD-CLER1	Indoor dome camera cover with clear bubble
H4A-DD-SM0K1-BL	Black indoor dome camera cover with smoked bubble
H4A-DD-CLER1-BL	Black indoor dome camera cover with clear bubble
H4A-DD-SDWL1	Indoor dome camera sidewall knockout plug, pack of 5
H4A-DD-SDWL1-BL	Black indoor dome camera sidewall knockout plug, pack of 5
H4-AC-WIFI2-NA / H4-AC-WIFI2-EU	USB Wi-Fi adapter
CM-AC-AVI01	3.5 mm jack with 1.8 m fly wire

IN-CEILING MOUNT INDOOR DOME CAMERA

	MP	WDR	LIGHTCATCHER TECHNOLOGY	LENS	IR	ANALYTICS	HDSM SMARTCODEC
2.0C-H5A-DC1	2.0	1	V	3.3 - 9 mm		1	✓
2.0C-H5A-DC1-IR	2.0	1	1	3.3 - 9 mm	1	1	✓
2.0C-H5A-DC2	2.0	1	<i>✓</i>	9 - 22 mm		1	1
4.0C-H5A-DC1	4.0	1	1	3.3 - 9 mm		1	✓
4.0C-H5A-DC1-IR	4.0	1	<i>✓</i>	3.3 - 9 mm	1	1	✓
4.0C-H5A-DC2	4.0	1	<i>✓</i>	9 - 22 mm		1	✓
6.0C-H5A-DC1	6.0	1	<i>✓</i>	4.9 - 8 mm		1	✓
6.0C-H5A-DC1-IR	6.0	1	✓	4.9 - 8 mm	1	1	✓

	MP	WDR	LIGHTCATCHER TECHNOLOGY	LENS	IR	ANALYTICS	HDSM SMARTCODEC
8.0C-H5A-DC1	8.0	1	1	4.9 - 8 mm		1	✓
8.0C-H5A-DC1-IR	8.0	1	✓	4.9 - 8 mm	~	1	✓

H4A-DC-SMOK1	In-ceiling dome camera cover with smoked bubble
H4A-DC-CLER1	In-ceiling dome camera cover with clear bubble
H4A-DC-SMOK1-BL	Black in-ceiling dome camera cover with smoked bubble
H4A-DC-CLER1-BL	Black in-ceiling dome camera cover with clear bubble
H4-DC-CPNL1	Metal ceiling panel
H4A-AC-GROM1	Camera sealing grommet, pack of 10
H4-AC-WIFI2-NA / H4-AC-WIFI2-EU	USB Wi-Fi adapter
CM-AC-AVI01	3.5 mm jack with 1.8 m fly wire

OPTIONAL CAMERA LICENSES AND ACCESSORIES

```
CAM-FIPS
```

Camera license to enable FIPS Level 1 cryptographic mode on any H5A camera

SUPPORT

Learn more and find additional documentation at <u>avigilon.com</u> or email <u>asksales@avigilon.com</u> for specific product support.



avigilon

May 2021 | Rev 13

© 2021, Motorola Solutions, Inc. All rights reserved. MOTOROLA, MOTO, MOTOROLA SOLUTIONS, and the Stylized M Logo are trademarks or registered trademarks of Motorola Trademark Holdings, LLC and are used under license. AVIGILON, the AVIGILON logo, AVIGILON CONTROL CENTER, ACC, HDSM SmartCodec and LIGHTCATCHER are trademarks of Avigilon Corporation. The absence of the symbols M and B in proximity to each trademark in this document or at all is not a disclaimer of ownership of the related trademark. All other trademarks are the property of their respective owners.